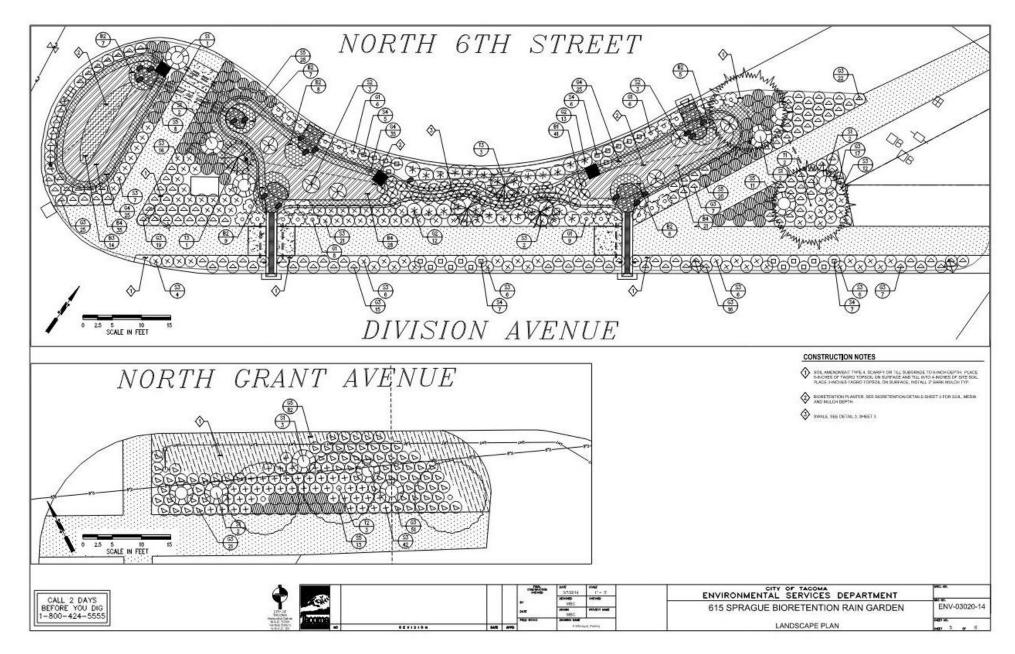
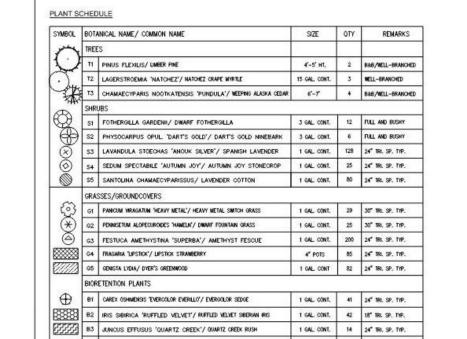
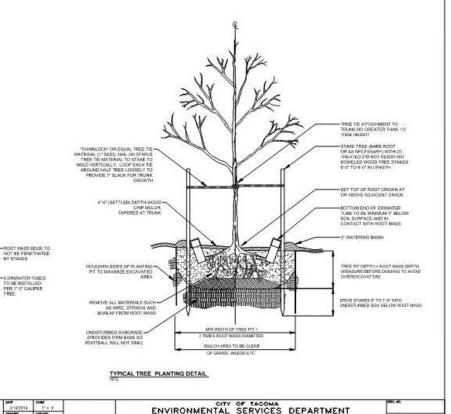
Appendix 2: Sample Landscape Plan







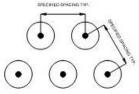
. PLANT IN GROUPS OF 3-7 OF EACH SPECIES

84*

JUNCUS INFLEXUS 'BLUE ARROWS'/ BLUE ARROWS RUSH

JUNCUS EFFUSUS 'QUARTZ CREEK'/ QUARTZ CREEK RUSH

CAREX ELATA 'BOWLES GOLDEN'/ GOLDEN SEDGE



TYPICAL GRASS/GROUNDCOVER/BIORETENTION PLANT SPACING DETAIL TYPIC

I GAL CONT.

1 GAL CONT.

I GAL CONT.

28

28

28

24" TRI. SP. TYP.

24" 161. SP. TYP.

24" 161, SP. TYP.


STAKES TO BE-

ERECTED OPPOSITE

FROM EACH OTHER AND EQUAL DISTANCE FROM THE TRUNK

3" RING AROUND TRUNK -OF TREE TO REMAIN FREE OF MULCH

TYPICAL TREE PLANTING LAYOUT DETAIL



City of Tacoma Urban Forest Manual | 2025